

University of Wisconsin-Stevens Point

A Summary of Student Engagement Results

Student engagement represents two critical features of collegiate quality. The first is the amount of time and effort students put into their studies and other educationally purposeful activities. The second is how institutional resources, courses, and other learning opportunities facilitate student participation in activities that matter to student learning. NSSE surveys undergraduate students in their first and final years to assess their levels of engagement and related information about their experience at your institution.

Comparison Group

The comparison group featured in this report is

UW Comprehensive

See your *Selected Comparison Groups* report for details.

This *Snapshot* is a concise collection of key findings from your institution's NSSE 2020 administration. We hope this information stimulates discussions about the undergraduate experience. Additional details about these and other results appear in the reports referenced throughout.

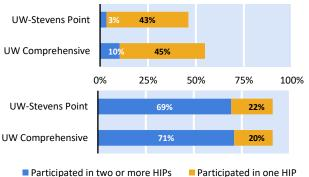
Engagement Indicators Sets of items are grouped into ten			Your students compared with UW Comprehensive	
Engagement Indicators, organized	Theme	Engagement Indicator	First-year	Senior
under four broad themes. At right are summary results for your		Higher-Order Learning		
institution. For details, see your <i>Engagement Indicators</i> report.	Academic Challenge	Reflective & Integrative Learning		
		Learning Strategies		
Key:		Quantitative Reasoning		
Your students' average was significantly ▲ higher (p < .05) with an effect size at least .3 in magnitude.	Learning with Peers	Collaborative Learning		
Your students' average was significantly \bigwedge higher ($p < .05$) with an effect size less than .3 in magnitude.		Discussions with Diverse Others		
No significant difference.	Experiences with Faculty	Student-Faculty Interaction		Δ
Your students' average was significantly lower ($p < .05$) with an effect size less than .3 in magnitude.		Effective Teaching Practices		
Your students' average was significantly ▼ lower (p < .05) with an effect size at least .3 in magnitude.	Campus Environment	Quality of Interactions		
		Supportive Environment		

High-Impact Practices

Due to their positive associations with student learning and retention, special undergraduate opportunities are designated "highimpact." For more details and statistical comparisons, see your *High-Impact Practices* report.

First-year

Service-Learning, Learning Community, and Research w/Faculty Senior Service-Learning, Learning Community, Research w/Faculty, Internship, Study Abroad, and Culminating Senior Experience





University of Wisconsin-Stevens Point

Academic Challenge: Additional Results

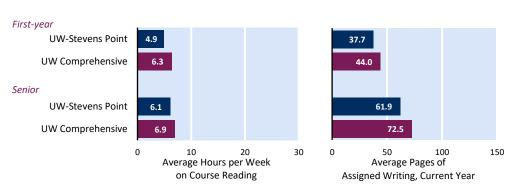
The Academic Challenge theme contains four Engagement Indicators as well as several important individual items. The results presented here provide an overview of these individual items. For more information about the Academic Challenge theme, see your *Engagement Indicators* report. To further explore individual item results, see your *Frequencies and Statistical Comparisons*, the *Major Field Report*, the *Online Institutional Report*, or the Report Builder.

Time Spent Preparing for Class



Reading and Writing

These figures summarize the number of hours your students spent reading for their courses and the average number of pages of assigned writing compared to students in your comparison group. Each is an estimate calculated from two or more separate survey questions.



10

Average Hours per Week Preparing for Class

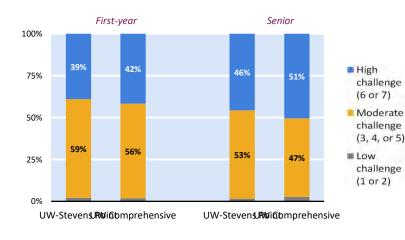
20

30

0

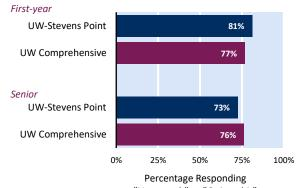
Challenging Students to Do Their Best Work

To what extent did students' courses challenge them to do their best work? Response options ranged from 1 = "Not at all" to 7 = "Very much."



Academic Emphasis

How much did students say their institution emphasizes spending significant time studying and on academic work? Response options included "Very much," "Quite a bit," "Some," and "Very little."



"Very much" or "Quite a bit"



University of Wisconsin-Stevens Point

Item Comparisons

By examining individual NSSE questions, you can better understand what contributes to your institution's performance on the Engagement Indicators. This section displays the five questions^a on which your students scored the highest and the five questions on which they scored the lowest, relative to students in your comparison group. Parenthetical notes indicate whether an item belongs to a specific Engagement Indicator or is a High-Impact Practice. While these questions represent the largest differences (in percentage points), they may not be the most important to your institutional mission or current program or policy goals. For additional results, see your *Frequencies and Statistical Comparisons* report.

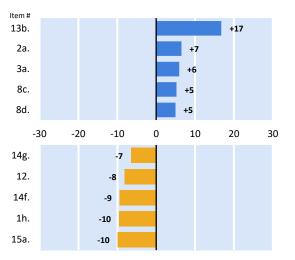
First-year

Highest Performing Relative to UW Comprehensive

Quality of interactions with academic advisors^d (QI) Combined ideas from different courses when completing assignments^b (RI) Talked about career plans with a faculty member^b (SF) Discussions with... People with religious beliefs other than your own^b (DD) Discussions with... People with political views other than your own^b (DD)

Lowest Performing Relative to UW Comprehensive

Institution emphasis on helping you manage your non-academic responsibilities (...)^c (SE) About how many courses have included a community-based project (service-learning)?^e (HIP) Institution emphasis on providing support for your overall well-being...^c (SE) Worked with other students on course projects or assignments^b (CL) Spent more than 15 hours per week preparing for class



Percentage Point Difference with UW Comprehensive

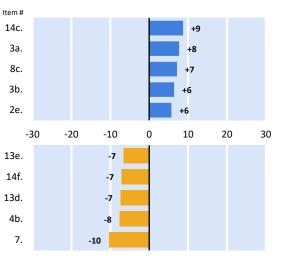
Senior

Highest Performing Relative to UW Comprehensive

Louiset Device mains Relative to LIM/ Community					
Tried to better understand someone else's views by imagininghis or her perspective $^{\mathrm{b}}$ (RI)					
Worked with a faculty member on activities other than coursework $\left(ight)^{b}$ (SF)					
Discussions with People with religious beliefs other than your own^b (DD)					
Talked about career plans with a faculty member ^b (SF)					
Institution emphasis on using learning support services () ^c (SE)					

Lowest Performing Relative to UW Comprehensive

Quality of interactions with other administrative staff and offices () d (QI)					
Institution emphasis on providing support for your overall well-being c (SE)					
Quality of interactions with student services staff $()^d$ (QI)					
Applying facts, theories, or methods to practical problems or new situations $^{\rm c}$ (HO)					
Assigned more than 50 pages of writing ^g					



Percentage Point Difference with UW Comprehensive

a. The displays on this page draw from the items that make up the ten Engagement Indicators (EIs), six High-Impact Practices (HIPs), and the additional academic challenge items reported on page 2. Key to abbreviations for EI items: HO = Higher-Order Learning, RI = Reflective & Integrative Learning, LS = Learning Strategies, QR = Quantitative Reasoning, CL = Collaborative Learning, DD = Discussions with Diverse Others, SF = Student-Faculty Interaction, ET = Effective Teaching Practices, QI = Quality of Interactions, SE = Supportive Environment. HIP items are also indicated. Item numbering corresponds to the survey facsimile available on the NSSE website.

- b. Combination of students responding "Very often" or "Often."
- c. Combination of students responding "Very much" or "Quite a bit."

d. Rated at least 6 on a 7-point scale.

e. Percentage reporting at least "Some."

- f. Estimate based on the reported amount of course preparation time spent on assigned reading.
- g. Estimate based on number of assigned writing tasks of various lengths.



University of Wisconsin-Stevens Point

How Students Assess Their Experience

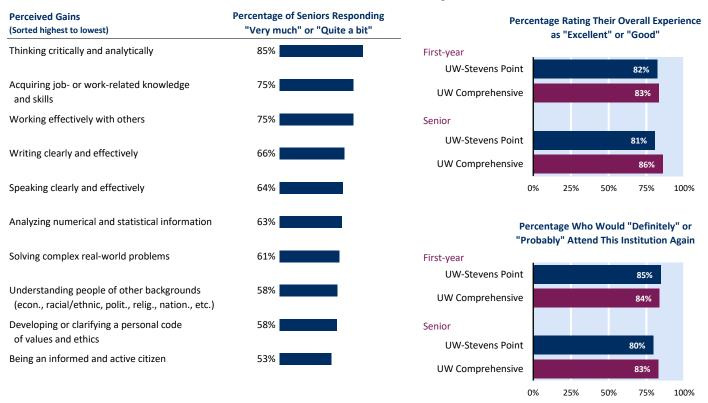
Students' perceptions of their cognitive and affective development, as well as their overall satisfaction with the institution, provide useful evidence of their educational experiences. For more details, see your *Frequencies and Statistical Comparisons* report.

Perceived Gains Among Seniors

Students reported how much their experience at your institution contributed to their knowledge, skills, and personal development in ten areas.

Satisfaction with UW-Stevens Point

Students rated their overall experience at the institution, and whether or not they would choose it again.



Administration Details

Response Summary

	Count	Resp. rate	Female	Full-time
First-year	355	23%	65%	99%
Senior	478	22%	62%	91%
G	· . ·			

See your *Administration Summary* and *Respondent Profile* reports for more information.

Additional Questions

Your institution administered the following additional question sets: **Development of Transferable Skills University of Wisconsin Comprehensives** See your *Topical Module* and *Consortium* reports for results.

What is NSSE?

NSSE annually collects information at hundreds of four-year colleges and universities about student participation in activities and programs that promote their learning and personal development. The results provide an estimate of how undergraduates spend their time and what they gain from attending their college or university. Institutions use their data to identify aspects of the undergraduate experience that can be improved through changes in policy and practice.

NSSE has been in operation since 2000 and has been used at more than 1,600 colleges and universities in the US and Canada. More than 90% of participating institutions administer the survey on a periodic basis.

Visit our website: nsse.indiana.edu