# Shoreland Restoration: Getting to the "Roots" of the Issue

Mary Blickenderfer, Ph.D.

Associate Extension Educator University of Minnesota




# **North Center Lake**



before



Install coco log before work crew hauls dirt to shoreline



Plant native flowers, grasses and sedges



Plant native aquatics and install wave break



2 months after planting - cover crop established

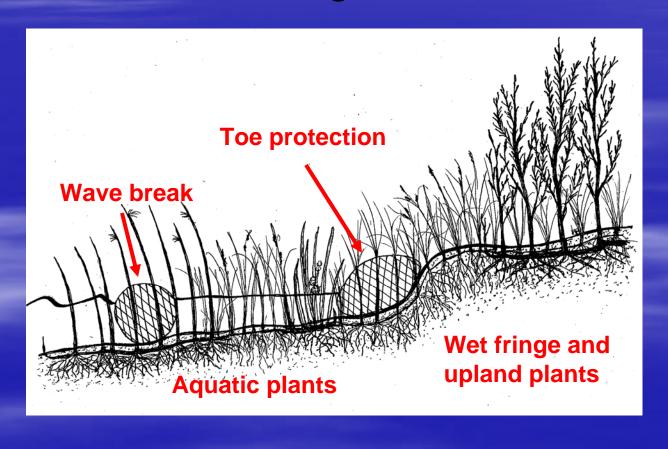


2 years after planting – natives well established



6 years after planting – restoration failed. Contractor hired to "fix" problem.

Treat the shoreland "SYSTEM" – holistic approach to addressing shoreland restoration



- Every restoration is a research opportunity!
- Use multiple treatments on a site
- Gather pre- and post-data
- Make use of "citizen scientists"



Site evaluation – what indicators do we use to predict soft armor/bioengineering success? (U of MN research 2009-2012)





 Plant selection and sequencing – on erosive sites, plant rhizomatous species first; add showy, clump-formers later





 Bioengineering – which bioengineering products and techniques will succeed? (U of MN research 2009-2012)

Collect sediment?



Coco log (toe protection)

Wrapped brush bundle (wave break)



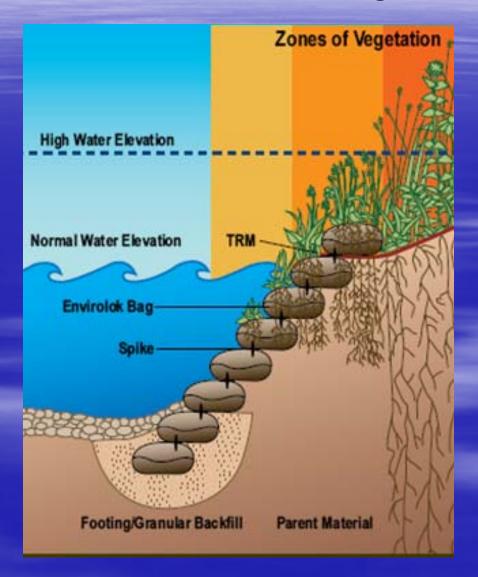
One Lusty Heave, and into the Dike Gap Plunges a 50-foot Stone "Sausage"

Chinese builders wrap willow sticks around a long series of "one-man-size" stones, and tie them firmly together with hemp rope. Many hands push the unwieldy roll up to, and then over, the embankment (page 223). Most Hwang Ho dikes are from 25 to 30 feet wide at the top.


#### Live fascine with rock, anyone?

### Vegetated geogrid


#### Geotextile soil bags



# Vegetated rip rap



## Bowling ball rip rap?



Social Marketing

"Just how well do you know your audience?"

