

Getting Started

- Sponsor Group Start Planning 6 12 Months Before
 - When?
 - School Groups May or September?
 - Adult Groups Summer Weekend?
 - Location?
 - Close to good lake points for Water Stations
 - Need good boat access
 - Need room for Land Stations
 - Restrooms
 - Shelter



TARGET AUDIENCE?





- Students Kindergarten
 Grade 12 College
- Adults Property
 Owners Lake Users
- Elected Officials
- Policy Makers

Meet With School Contacts

- Provide an Information Packet
- How Many Students? Be Realistic!
- Know Who will Pay for Buses
- Know Time Frames ½ day Full Day
- Give School 1-2 Sponsor Group Contacts Phone & Email
- Be Flexible with Dates and Times

Packet for Teachers


!They Need To Explain Program to Others!

- Brief Description
 - What it is & Benefits for their students
- Who are the sponsors
- Tentative Schedule of the Day
- Proposed Education Stations
- Articles Photos Testimonials from Previous Pontoon Classroom Events

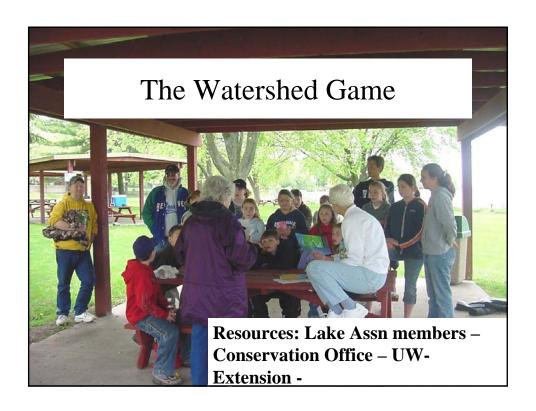
Educational Station Ideas

Number Based on Student Numbers



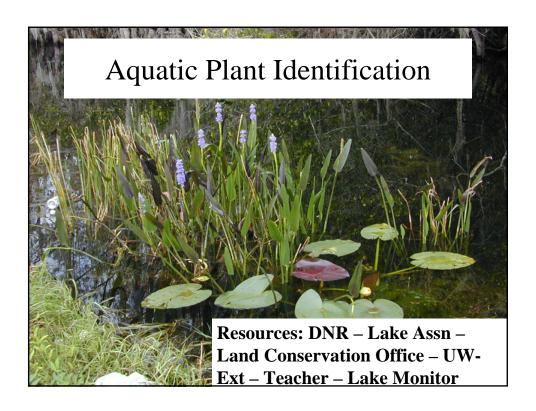







Various Methods of Watershed Education














Challenges & Recommendations (Lessons We Have Learned)

How Many Students?

• Keep Groups Small –

Number of Total Stations?

Number of Pontoon Boats Available?

Capacity of Each Boat?

Launching Ability

The Schedule

of Pontoon Classrooms: 5

Times on Schedule: 0

Floating Coordinators help groups stay on schedule -(1) on Land -(1) on Water

Cell Number for Pontoon Captains & Station Leaders

BE FLEXIBLE

Organize

Saint Andrews – 33 [3 groups of (10) students] + [1 group of (3) students] Groups A – B - C Group D

Our Redeemer – 29 [1 group of (6) students - join Group of (3) from St. Andrews] + [1 group of (7) students] + [1 group of (10) students] + [1 group of (6) students] Group D Group E Group F Group G

Phoenix MS - 30 [1 group of (4) to join the group of (6) from Our Redeemer] + [1 group of (10) students] + [1 group of (9) students] + [1 Group of 7 Group G

Meet your Captains Know your Boats

Pontoons:

#1 – Captain: Kevin Mahuge Holds (10) students + 1 chaperone

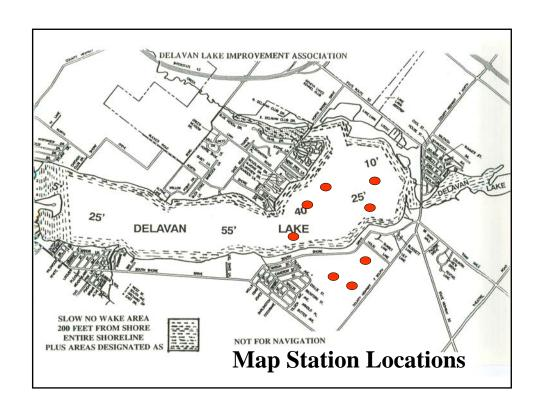
#2 – Captain: Joe Nitty Holds (10) students + 1 chaperone

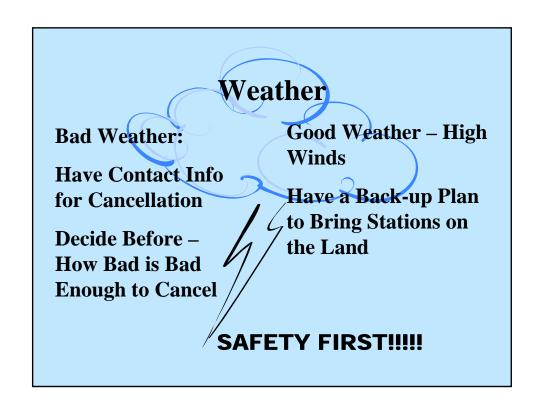
#3 – Captain: Ed Heferen Holds (10) students + 1 chaperone

#4 – Captain: Mr. Jordnt Holds (9) students + 1 chaperone

#5 – Captain: Jack Mudgett Holds (7) students + 1 chaperone

#6 – Captain : Gary DeVres (Alternate)





More Tips

- Bottled Water
- Boxed Lunches
- Life Jackets for Everyone
- Supply Each Captain & Volunteer with Schedule & Map
- Dress for the Weather
- Designate a "Pontoon Classroom" Photographer
- Keep Notes Reference for Next Year



